Cambridge Reactor Design

Unit D2

Brookfield Business Centre Twentypence Road, Cottenham Cambridge, CB24 8PS

T +44 (0) 1954 252522

F +44 (0) 1954 252566

E sales@crduk.com

Wwww.crduk.com



PRODUCT PART NUMBER

CHECK VALVE (RELIEF VALVE APPLICATION) 24040

Product Features

- Low cracking pressure for easy use in most applications
- Standard and non-metallic versions for assured chemical compatibility

Description

In many applications, there is a need to limit the fluid flow to one direction. Our inline check valves are the perfect solution for this need.

Please Note: Use of the improper fittings may damage the check valves and render them non-functional.

CRD CAMBRIDGE

Technical Information

Connectivity		½-28 x 1
Material		Peek
Pressure rating*	Bar	30
Nominal flow of air with the pressure drop across the valve of 1 bar	L/mi n	10L/min
Nominal flow of water with the pressure drop across the valve of 1 bar	L/mi n	0.3L/min
Spring material options		316 Stainless Steel
		C276
Cracking Pressure options	Bar	0.1
		1.0
Seal options		FKM
		FFKM
Operating temperature range	С	-20C to 150C

^{*} Dependent of fitting used

Recommended fittings from Upchurch Scientific

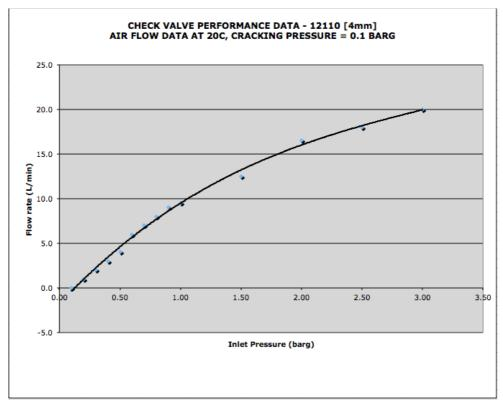
Fitting (P-331, 1/4-28 Peek Nut for 1/8" tubing) Ferrule (P-359-Tefzel ferrule for 1/8 tubing)	Peek Tefzel
Fitting (LT-115, 1/4-28 Peek Nut for 1/16" tubing) Ferrule (P-248-Tefzel ferrule for 1/16 tubing)	Peek Tefzel
Fitting (P-331, 1/4-28 Peek Nut for 2mm tubing) Ferrule (P-355-KEL-F ferrule for 2mm tubing)	Peek Kel-F

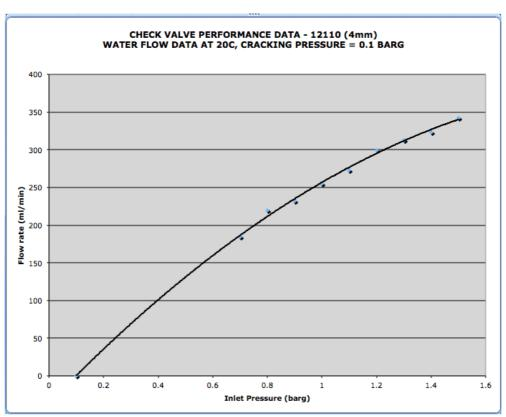
Identification

Part number - Body Material-Spring Material-Cracking Pressure (bar) - Seal

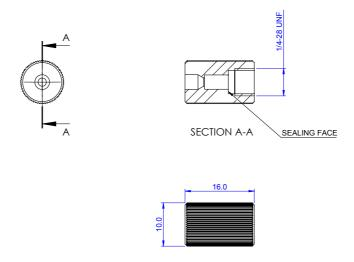
Standard Part Number = 24040-PEEK-316SS-0.1BARG-FKM

(standard configuration is with 316 Stainless Steel Springs)





Dimensions



NOTE:- CONNECTION TUBE MUST NOT EXTEND BEYOND SEALING FACE